





Enhance your views. Whether your home looks onto a beautiful cityscape, quiet lake or another stunning scene, choose Pinnacle clad multi-slide patio doors. These impactful design elements add brilliant outdoor views, giving you a unique architectural element while expanding the feel of you indoor living space.

Available in stacking or pocket configurations up to 20 feet wide, our multi-slide patio doors offer many of the same features as other products in the Pinnacle line. Choose from 22 clad colors, 20 feature colors, one of three wood species, and a variety of glazing options and grille designs.





- · Stacking and pocket configurations
 - Stacking multi-slide door systems stack all panels in line with the stack stationary panel when the panels are in the fully-open position; in the stacking configuration, all panels are still visible
 - Pocketed multi-slide door systems incorporate a pocket in the wall cavity to conceal all panels when they are in the fully-open position; in the pocketed configuration, all panels are hidden in the pocket
- Single-direction handing; all panels operate either all-left or all-right
- · Door jamb widths vary depending on the number of panels in the multi-slide system
- · One panel (pocket only) to eight panel configurations with maximum 20'0" frame width
- · Main frame head jamb and sill use aluminum extrusions with powder paint color-matched frame nosing and pocket covers
- Panels slide on two tandem, heavy-duty,end-adjustable ball bearing rollers for years of smooth, trouble-free operation
- Watch our video of Windsor's Pinnacle Clad Multi-slide Door

Options

Standard Clad Colors Feature Clad Colors Matte Clad Colors Interior Wood Species Interior Primed Finishes Prefinished Painted Interiors Prefinished Stained Interiors Multi-slide Patio Door Hardware Glass Interior Trim Rosettes Grilles Grille Patterns Grille Profiles Stiles

Standard Clad Colors





Feature Clad Colors



Matte Clad Colors



Interior Wood Species




Interior Primed Finishes



Prefinished Painted Interiors



Prefinished Stained Interiors








Espresso



Flush-mount Handle Available in four finishes.


AVAILABLE FINISHES




Glass









Rain (Special order item) Reed (Special order item)







Rosettes

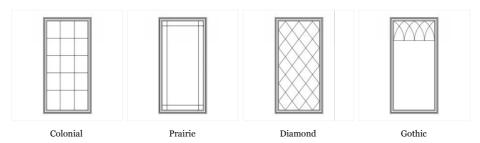


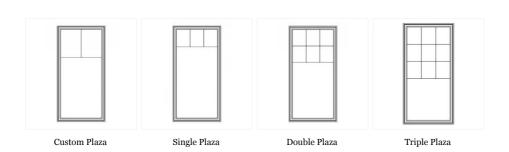
Grilles

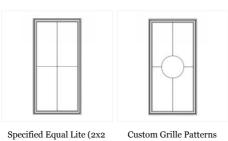




Grille Patterns



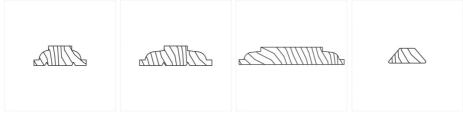




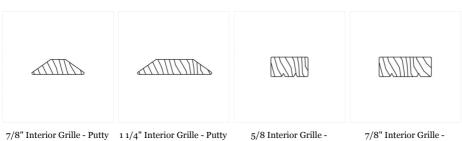
shown)

Available

Grille Profiles




7/8" Interior Grille - Ogee $\,$ 1-1/4" Interior Grille - Ogee $\,$ 2" Interior Grille - Ogee 5/8" Interior Grille - Putty




5/8 Interior Grille -Contemporary

7/8" Interior Grille -Contemporary



Stiles



The on-screen colors provided are to help you determine what is available – unfortunately, due to variations between monitors, they may not be true to color. For exact matches, please visit a dealer near you for true-to-color samples.

